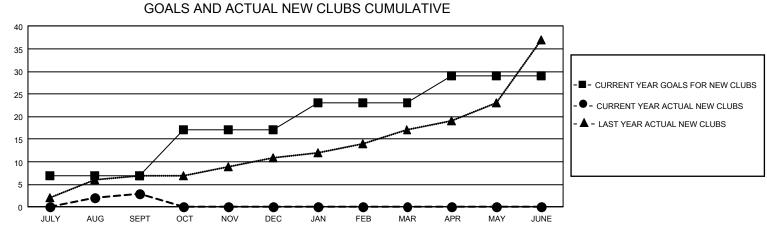



GAT MONTHLY MEMBERSHIP PROGRESS REPORT

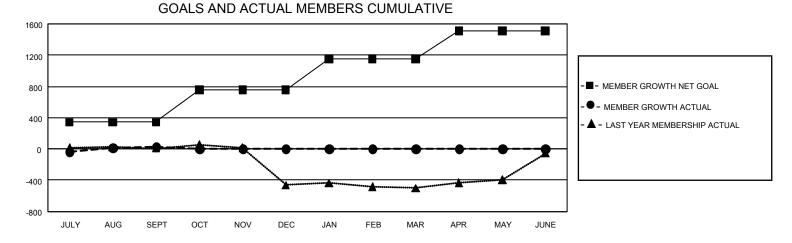
GMT Constitutional Area 3, Group D

REPORT DOES NOT INCLUDE CLUBS IN UNDISTRICTED AREAS.

| Clubs | | | | Members | | | |
|-----------------------|---------------|-----------|---------------|-----------------------|--------------------------|-------------------------|--|
| RESULTS FOR 2022-2023 | | | | RESULTS FOR 2022-2023 | | | |
| QUARTER | NEW CLUB GOAL | NEW CLUBS | DROPPED CLUBS | | EMBER GROWTH NET GOAL | MEMBER GROWTH ACTUAL | DROPPED MEMBERS ACTUAL (including transfers) |
| JULY/AUG/SEPT | - 21 | 3 | 5 | JULY/AUG/SEPT | г 344 | 522 | 443 |
| OCT/NOV/DEC | 30 | 0 | 0 | OCT/NOV/DEC | 415 | 0 | 0 |
| JAN/FEB/MAR | 18 | 0 | 0 | JAN/FEB/MAR | 393 | 0 | 0 |
| APR/MAY/JUNE | 18 | 0 | 0 | APR/MAY/JUNE | 361 | 0 | 0 |







| DROPPED CLUBS: 5 | | 185 CLUBS OF 759 ADDED 1 | GENDER DISTRIBUTION | | |
|------------------|----------|---|--------------------------------------|----------------|--|
| | | OR MORE NEW MEMBERS | MALE | 7,282 (46.61%) | |
| [] | | | FEMALE | 8,338 (53.37%) | |
| DROPPED MEMBERS | | | NON BINARY | 0 (0.00%) | |
| DECEASED | 31 | | PREFER NOT TO ANSWER | 4 (0.03%) | |
| | 2 410 | | TOTAL FAMILY UNIT MEMBERS | 5,469 | |
| OTHER TOTAL | 443 | CLICK HERE FOR CUMULATIVE MEMBERSHIP DATA | FAMILY MEMBERS PAYING HALF DUES 3,13 | | |
| | | | | | |